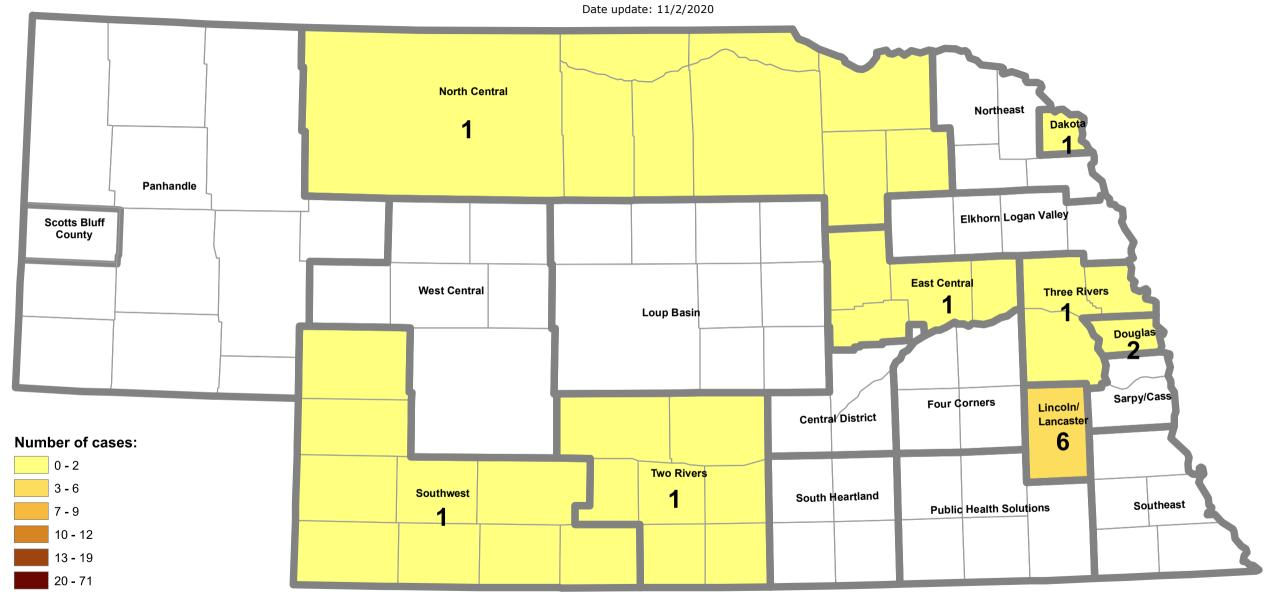
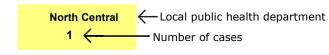
2020 West Nile Virus Data, Nebraska			
Human Statistics			
Clinical Positive Individuals			15
Positive Blood Donors			3
Cumulative Clinical and Blood Donor Cases			18
Hospitalized			10
Deaths			1
Age Range			
0-13			0
14-25			1
26-50			6
51-64			3
65+			5
Gender			
Female			1
Male			14
Diagnosis			
WNV Neuroinvasive			9
WNV Non-neuroinvasive			6
Animal Statistics			
	Number Reported	Number Tested	Number Positives
Dead Birds	NA	NA	NA
Mosquito Pools		1702	21 WNV, 1 SLE
Equines	NA	NA	2

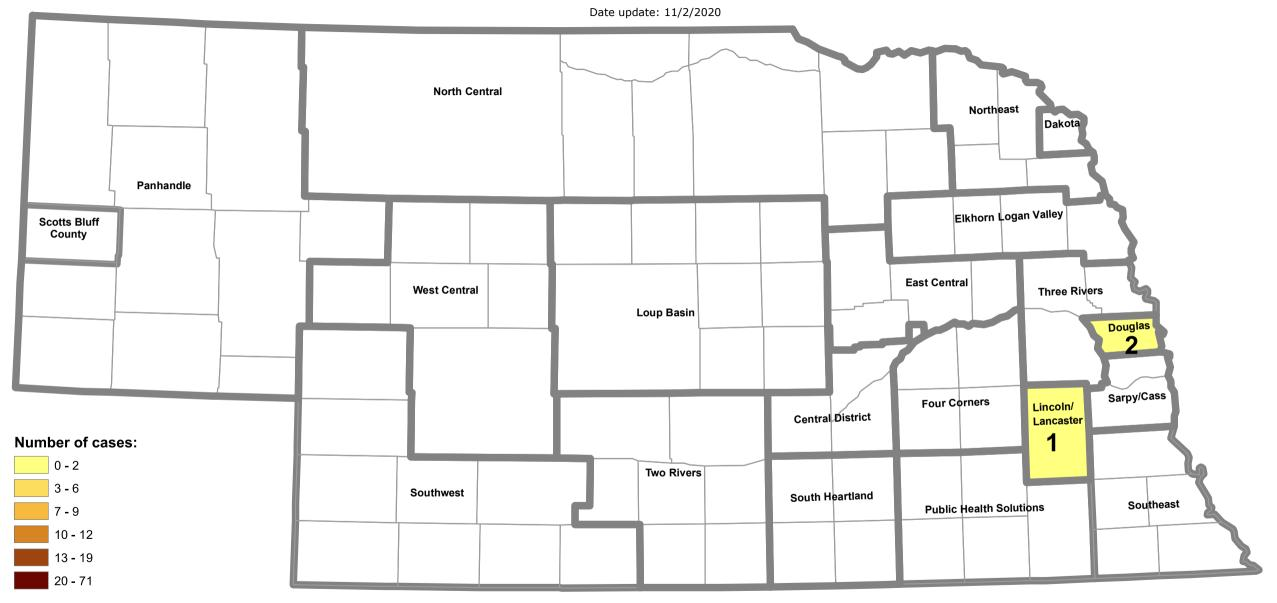
2020 Human Clinical Positives for West Nile Virus in Nebraska (n=14)

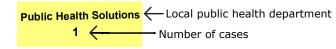






2020 Human Blood Donor Positives for West Nile Virus in Nebraska(n=3)







Nebraska CDC Light Trap Network Mosquito Surveillance, 2020

Date: 10/13/2020 Final Boyd Keya Paha Dáwes Knox Cedar Sioux Cherry Sheridan Dakotā Brown Rock Pierce ·Box´Butte ∕Wayné ∕ Thurston Antelope Madison Stanton Cuming Garfield Wheeler Scotts Bluff Grant Hooker Loup Burt **Thomas** Blaine Morrill Boone Garden Colfax Dodge Washington Banner Arthur **McPherson** Valley Greeley Logan Nance Custer Douglas Saunders Butler Kimball Cheyenne Sherman Howard Polk Keith Merrick Deuel Lincoln Cass Legend Seward Dawson Perkins ∕ Búffáló⁄ Hamilton Lancaster, West Nile Virus (WNV) Positive Otoe St. Louis Encephalitis (SLE) Positive Gosper Phelps Saline Fillmore Clay Ćhásé∠ Hayes Adáms Frontier Kearnev Johnson _{Nemaha} WNV and SLE , Ģágé ∕ Number of SLE Positive Pools Jefferson / Pawnee Richardson Thayer Franklin Webster Nuckolls Red Willow Dundy Furnas Harlan

Tested County Surveillance Regions

Number of WNV Positive Pools

Total Pools Tested: 1702
Total Counties Tested: 29

Number of WNV Positive Pools: 21
Number of WNV Positive Counties: 12

Number of SLE Positive Pools:1

Number of SLE positive Counties:1