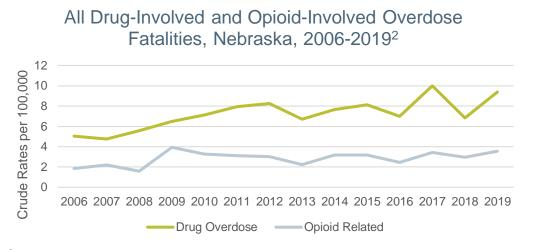
Nebraska Drug Overdose Deaths Fact Sheet for 2019

Good Life. Great Mission.

DEPT. OF HEALTH AND HUMAN SERVICES

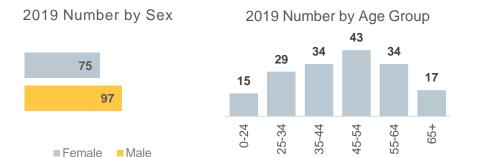


A National Public Health Crisis Continues

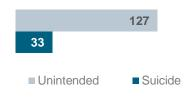
In the United States, 70,630 Americans died from a drug overdose in 2019. Of those, 70.6% involved opioids.¹

In Nebraska during the same period of time, 172 people died from a drug overdose. Of those, at least 38% involved an opioid (including prescription pain relievers, heroin, fentanyl, or other opioids).²

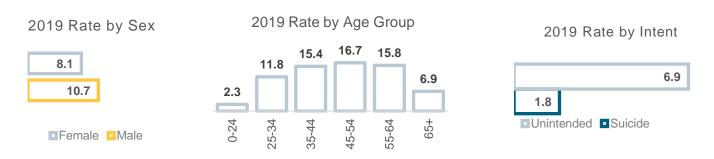
Number of Deaths by Demographic Characteristics and Intent²



2019 Number by Intent



Death Rate per 100,000 persons by Demographic Characteristics and Intent ^{2†}



† Rates provided for groups with numbers less than 20 may be unreliable, these rates are provided for context and should be used with caution.

In 2019, 19.2% of all drug overdoses were identified as a suicide or intentional, while the majority were identified as unintentional (73.9%). Females accounted for 43.6 % of overdose deaths, while males accounted for 56.4%. Individuals aged 45-54 had the highest death rates of all age categories, followed by those aged 55-64.

R

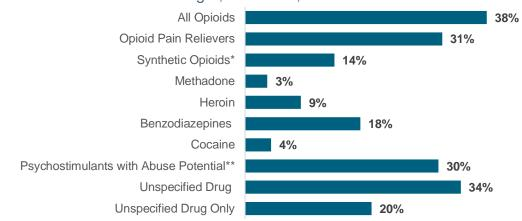
This document was supported by the Cooperative Agreement #5 NU17CE924983. Its contents are solely the responsibility of the authors and do not necessarily represent the official views of the CDC or the Dept. of Health and Human Services. Nebraska Drug Overdose Prevention Program www.dhhs.ne.gov/PDMP 08/22

Proportion of Deaths Involving Selected Drugs²

Proportion of Drug Overdose Deaths Involving Selected Drugs[‡], Nebraska, 2019²

Opioid Pain Relievers Contributed to 31% of Drug **Overdose Deaths**

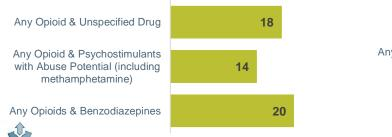
Opioid pain relievers, such as oxycodone or hydrocodone, contributed to 53 (31%) of the 172 drug overdose deaths in 2019. These results may be an undercount, because the percent of drug overdose deaths that had only unspecified drug(s) listed as contributing to the death accounted for 20% percent in 2019.



* Categories are not mutually exclusive * Includes fentanyl, fentanyl analogs, & similar drugs **Includes prescription stimulants, methamphetamine, & similar drugs

Number of Deaths Involving Selected Drug Combinations ^{2‡}





Addressing the Issue in Nebraska





Nebraska DHHS in collaboration with CyncHealth have implemented the statewide Prescription Drug Monitoring Program, a tool that collects dispensed prescription information. The tool is to help prevent the misuse of controlled substances and for patient safety. www.dhhs.ne.gov/PDMP

Narcan is a nasal sprav of Naloxone that can help counteract an opioid overdose. Nebraskans can receive Narcan at a participating pharmacy for free without a prescription. Stop Overdose Nebraska provides education about NARCAN and where to obtain it.

www.stopodne.com



2019 Selected Drug Combination by Sex

Any Opioid & Unspecified Drug Any Opioid & Psychostimulants with Abuse Potential (including methamphetamine)

Any Opioids & Benzodiazepines



10 10

Female Male

‡ Categories are not mutually exclusive * Data is suppressed if the number of deaths for the group are between 1 and 5.



The Nebraska MEDS Coalition

has received funding to implement a Statewide Medication Disposal Initiative to reduce the availability of unused medication that may result in unintentional poisoning or illegal use and to provide education.

www.nebraskameds.org

Nebraska DHHS in collaboration with an expert advisory task force, actively practicing providers, and senior state officials have developed a guidance document for clinicians who are helping people live better lives. The document promotes consistent, safe and effective pain management

Medication Education for Disposel Strategies practices to assist in making clinical decisions easier, ensure patient safety, & provide effective options to treat pain. www.dhhs.ne.gov/PDMP



Nebraska Pain Management **Guidance Document**



National Center for Health Statistics. 12/2021. NCHS Data Brief 428: Drug Overdose Deaths in the United States, 1999–2020

Nebraska Vital Statistics data, 2006-2019.

Notes: Data is suppressed if number of individuals in a group is between 1 and 5. Rates provided for groups with numbers less than 20 may be unreliable, these are provided for context and should be used with caution.